
# K9R012/3N-A-D800A16



## **Product information**

#### **Mechanical properties**

dimensions : 30 mm x 32 mm

cut-out size : 24 mm x 32 mm

colour: RAL9003 - signal white

IP: IP20

IK: IK04

ambient temperature: 5°C - 35°C •

## power : 0.9 W voltage: 220-230V frequency : 50-60Hz AC

### Battery

mode of operation : non-maintained Battery: 4 x NiMh 1,2V 2,2Ah

autonomy : 90 minutes



This document has been compiled by ETAP with the greatest possible care. However, the information contained in this publication is not binding and may change due to technical development. ETAP is not liable for any damage whatsoever resulting from the use of this document. www.etaplighting.com // Made in Belgium

#### recessed luminaire • round

Application : General office area's, General healthcare area's

housing: heat sink in extruded aluminium

light source : LED • 5000 K

optics : lens • acrylic (PMMA)

Lumen output in emergency mode : 210 Im

function: escape route lighting

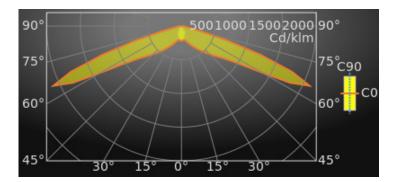
monitoring: EST+ self-test

**Electrical properties** 

photobiological safety: EN 62471: RISK GROUP 1 UNLIMITED

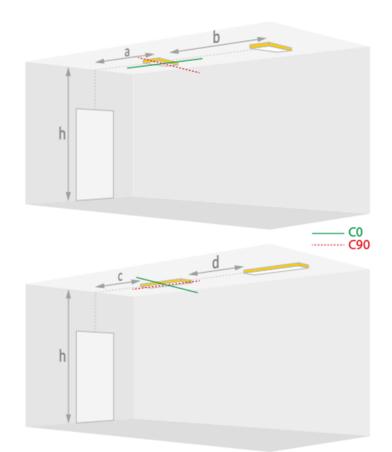
#### Luminance

luminous flux : 210 lm





#### Distance tables: ceiling mounted



#### ER Ceiling for 1.0 Lux and 210 Im

<b>H</b> (m)	a	b	c	d
2.6	7.6	16.7	1.7	3.8
2.8	8.0	17.7	1.8	4.0
3.0	8.4	18.6	1.9	4.2
3.5	9.3	20.8	2.0	4.7
4.0	10.1	22.9	2.1	5.1
4.5	10.9	24.7	1.9	5.6
5.0	11.5	26.5	1.6	5.6
6.0	8.3	29.8	1.3	5.6
7.0	0.4	21.6	0.3	4.8
8.0		19.9		4.0

tomorrow's light

E

IA

#### Available accessories

K9RH85X1 Adaptation plate for K5 renovation (RAL9003)

K9RH85X2 Adaptation plate for K5 renovation (RAL9006)

K9RH5 Test button set



## **Dimensional drawing**

