
K9R015/3NS2



recessed luminaire • round

Application: General office area's, General

healthcare area's

housing: heat sink in extruded aluminium

light source : LED • 5000 K

optics: lens • acrylic (PMMA)

Lumen output in emergency mode: 210 lm

function: escape route lighting

monitoring: ESM - wireless 868 MHz

photobiological safety: EN 62471: RISK GROUP 1

UNLIMITED

Product information

Mechanical properties

dimensions: 30 mm x 32 mm

cut-out size: 24 mm x 32 mm

colour: RAL9003 - signal white

IP: IP20

IK: IK04

ambient temperature: 5°C - 35°C •

Electrical properties

power: 0.9 W

voltage: 220-230V

frequency: 50-60Hz AC

Battery

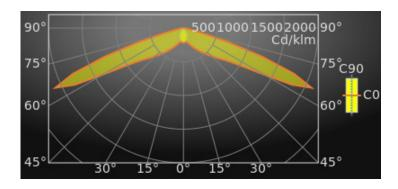
Battery: 4 x NiMh 1,2V 2,2Ah

autonomy: 180 minutes



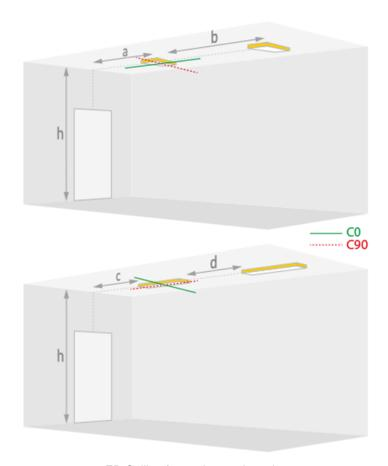
Luminance

luminous flux: 210 lm





Distance tables: ceiling mounted



ER Ceiling for 1.0 Lux and 210 lm

H (m)	a	b	c	d
2.6	7.6	16.7	1.7	3.8
2.8	8.0	17.7	1.8	4.0
3.0	8.4	18.6	1.9	4.2
3.5	9.3	20.8	2.0	4.7
4.0	10.1	22.9	2.1	5.1
4.5	10.9	24.7	1.9	5.6
5.0	11.5	26.5	1.6	5.6
6.0	8.3	29.8	1.3	5.6
7.0	0.4	21.6	0.3	4.8
8.0		19.9		4.0



Available accessories

K9RH85X1 Adaptation plate for K5 renovation (RAL9003)

K9RH85X2 Adaptation plate for K5 renovation (RAL9006)

K9RH5 Test button set



Dimensional drawing

