
K9R012/3NS3



Product information

Mechanical properties

dimensions : 30 mm x 32 mm

cut-out size : 24 mm x 32 mm

colour: RAL9003 - signal white

IP: IP20

IK: IK04

ambient temperature: 5°C - 35°C •

Electrical properties

power : 1 W

voltage: 220-230V

frequency : 50-60Hz AC

Battery

Battery: 4 x NiMh 1,2V 4Ah

autonomy: 480 minutes



This document has been compiled by ETAP with the greatest possible care. However, the information contained in this publication is not binding and may change due to technical development. ETAP is not liable for any damage whatsoever resulting from the use of this document. www.etaplighting.com // Made in Belgium

recessed luminaire • round

Application : General office area's, General healthcare area's

housing: heat sink in extruded aluminium

light source : LED • 5000 K

optics : lens • acrylic (PMMA)

Lumen output in emergency mode : 160 Im

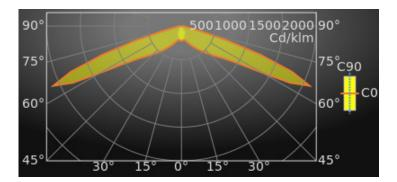
function: escape route lighting

monitoring: EST+ self-test

photobiological safety: EN 62471: RISK GROUP 1 UNLIMITED

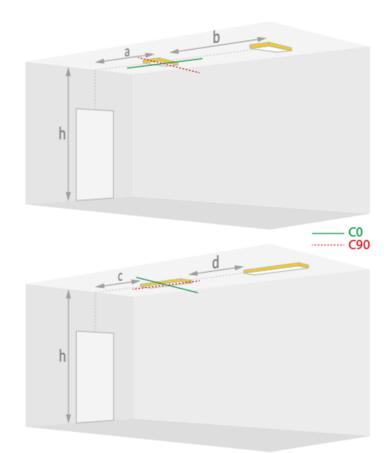
Luminance

luminous flux : 160 lm





Distance tables: ceiling mounted



ER Ceiling for 1.0 Lux and 160 lm

H (m)	a	b	с	d
2.6	7.3	16.1	1.6	3.6
2.8	7.6	17.0	1.7	3.8
3.0	8.0	17.9	1.8	4.0
3.5	8.8	20.0	1.9	4.5
4.0	9.6	21.9	1.6	4.9
4.5	10.2	23.6	1.4	4.9
5.0	10.7	25.2	1.3	4.9
6.0	0.5	19.2	0.4	4.2
7.0		17.3		3.5
8.0	7.1	2.8		1.6

tomorrow's light

E

IA

Available accessories

K9RH85X1 Adaptation plate for K5 renovation (RAL9003)

K9RH85X2 Adaptation plate for K5 renovation (RAL9006)

K9RH5 Test button set



Dimensional drawing

