# K9R142/1X5S2



#### surface-mounted luminaire • linear

Application : General office area's, General healthcare area's

housing: powder coated die-cast zamak

light source : LED • 5000 K

optics : sign plate with dot-matrix • acrylic (PMMA)

Lumen output in emergency mode : 50 lm

function: double sided signage

monitoring: EST+ self-test

photobiological safety: EN 62471: RISK GROUP 0 UNLIMITED

## **Product information**

#### Mechanical properties

dimensions : 324 mm x 26 mm x 63 mm

colour: unpainted: rugged look

IP: IP42

IK: IK04

ambient temperature: 5°C - 35°C •

#### **Electrical properties**

power : 2.5 W	
voltage: 220-230V	
frequency : 50-60Hz AC	

#### Battery

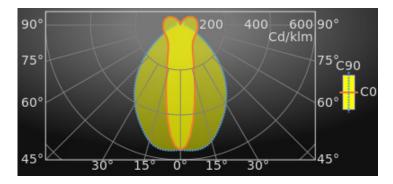
node of operation : maintained	
Battery: 4 x NiMh 1,2V 1,1Ah	
autonomy : 180 minutes	



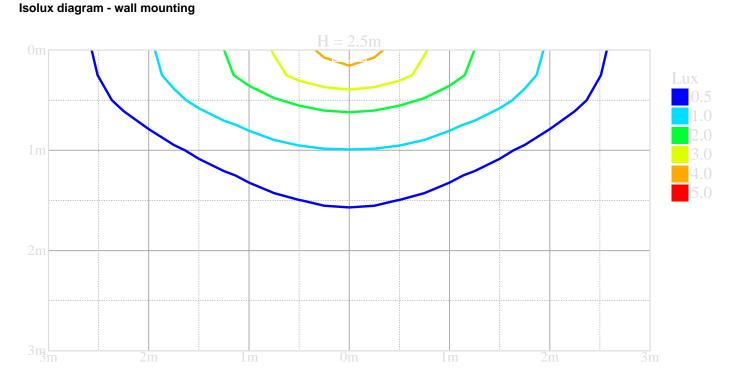
This document has been compiled by ETAP with the greatest possible care. However, the information contained in this publication is not binding and may change due to technical development. ETAP is not liable for any damage whatsoever resulting from the use of this document. www.etaplighting.com // Made in Belgium

### Luminance

distance of perception : 26



distance of perception : 26



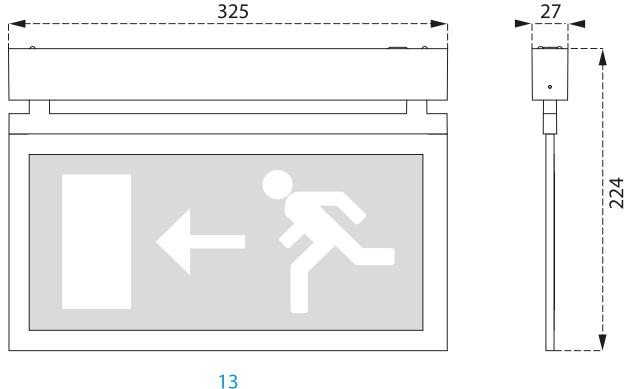
## Available accessories

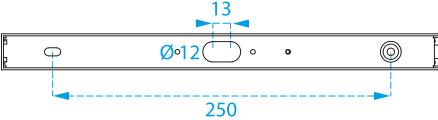
K9RH4-50X2 Suspension set (RAL9006-white aluminium)



This document has been compiled by ETAP with the greatest possible care. However, the information contained in this publication is not binding and may change due to technical development. ETAP is not liable for any damage whatsoever resulting from the use of this document. www.etaplighting.com // Made in Belgium

# **Dimensional drawing**





tomorrow's light

ETA

This document has been compiled by ETAP with the greatest possible care. However, the information contained in this publication is not binding and may change due to technical development. ETAP is not liable for any damage whatsoever resulting from the use of this document. www.etaplighting.com // Made in Belgium